

# Why you need a FLUKE ACOUSTIC IMAGER

for your conveyor system maintenance






FOOD AND BEVERAGE PRODUCTION



LOGISTICS WAREHOUSING



AUTOMOTIVE MANUFACTURING



MINING AND RAW
MATERIAL HANDLING

The Fluke ii910 Precision Acoustic Imager with MecQ™ is a powerful solution that can significantly reduce unplanned downtime by locating potential issues in conveyor systems so they can be addressed on your maintenance schedule. See potential issues before they cause unplanned downtime with quick and easy visual detection.

# **How can MecQ<sup>™</sup> help** with your conveyor system maintenance?



#### **Deploy with Ease**

- Intuitive interface that encourages adoption by the entire maintenance team
- Seamless integration with existing leak and partial discharge detection tools for convenient visual detection



#### **Maximize Uptime**

- Minimize the risk of unplanned downtime on your conveyor system
- Swiftly identify potential bearing failures for timely maintenance
- Reduce Mean-Time-to-Repair (MTTR) key performance indicator (KPI)



#### **Boost Efficiency**

- · Efficiently scan large areas of interest
- Stay ahead of issues and order spare parts in a timely manner
- Pinpoint the exact source of problems, rather than just the general area
- Optimize energy efficiency by addressing unhealthy bearings that increase energy consumption
- Mitigate consequential damages by taking proactive measures



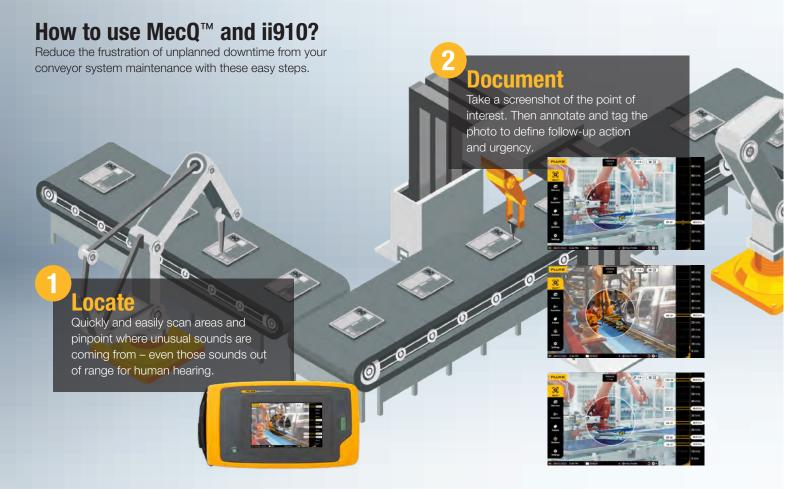
#### **Ensure Team Safety**

- Conduct inspections without the need for close contact
- Eliminate hazardous situations for your team



#### **Reduce Costs**

 Potential cost savings of \$30,000 to \$130,000 per hour, depending on the industry, by avoiding unplanned downtime



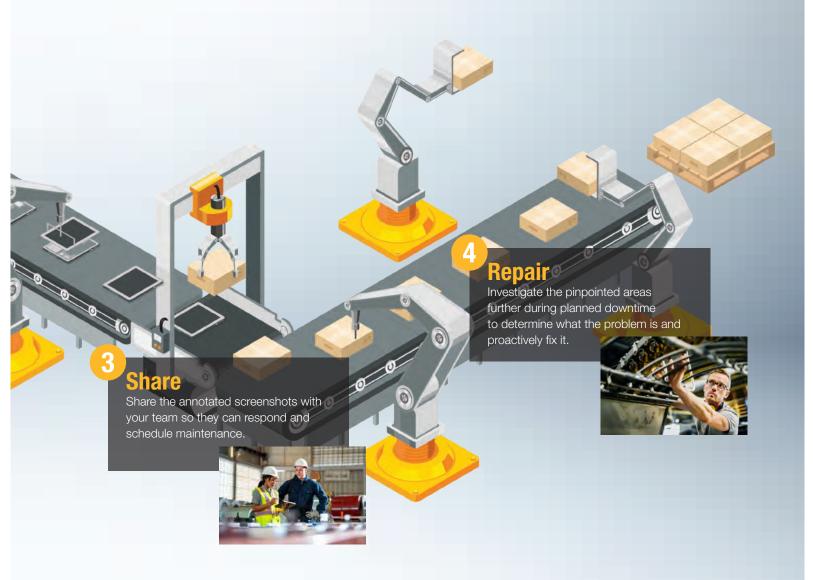


### How does acoustic imaging work?

**Fluke Acoustic Imagers** are sound cameras that include an array of 64 micro-electronic surface mount microphones to capture sound waves emanating from an object.

With advanced electronics and software algorithms, sound signals are converted into an image and overlaid onto a visual image—(SoundMap $^{TM}$ )— on the 7-inch, 1280 x 800-pixel LCD touchscreen.

The ii910 is a multipurpose screening and troubleshooting tool that pinpoints the source of ultrasonic sound that could indicate an unwanted condition. Similar to how compressed air leaks and Partial Discharge produces ultrasonic sound, many mechanical components produce ultrasonic sound when there is deterioration. The exact frequency of sound from early deterioration can vary, so the ii910 includes an expanded frequency range of 2–100 kHz to give the earliest possible detection.



### 5 reasons to choose Fluke acoustic imaging



1 Intuitive user interface

Quick, easy, and intuitive user interface with everything you need right at your fingertips—get going in about 5 minutes.

2 Large 7" touch screen

High resolution 7" capacitive, full color touch screen with outstanding view ability, supports interaction with interface menu.

- a Tool menu
- Distance indication
- On display Leak or PD quantification
- d Palette of dB SPL Scale
- Frequency spectrum
- f Folder selection
- g Battery status and date
- h One button capture image

- Through new, simple-to-use MecQ sub-modes, the ii910 further surpasses traditional ultrasonic tools. Traditional airborne ultrasonic tools are usually limited to a single frequency, such as 30Khz, but MecQ offers predefined and customizable frequency bands. The sub-modes allow filtering and trending of dB-level data at any frequency band. Now you can more powerfully trend dB levels and still get an image pinpointing the location.
- Operating time
  Stay powered all day with two interchangeable rechargeable batteries, each providing six hours of operating time and equipped with status indicators.



Fluke. Keeping your world up and running.

www.icn.com