## 300S SERIES Continuous Submersible Level Transmitter



- Works on Foam | Vapor | Turbulence
- Excellent Chemical Resistance
- 316L SS
- Teflon<sup>®</sup> Jacketed Cable
- High Accuracy





The 300S Series Transmitter is designed for Continuous Level Measurement of Aggressive Liquid Media

### **Pressure Measurement**

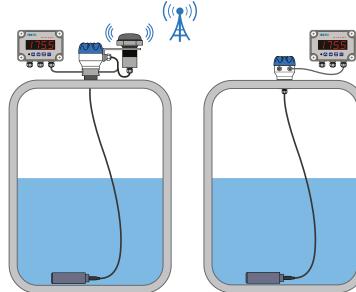
Tanks | Sumps > 100 ft Range

#### **Output Signal**

4-20mA | 0.5-4.5 | 0.5-4.5 Ratiometric | RS485

#### **Features**

- Acids | Bases
- 316L SS Sensing Diaphragm
- High Accuracy
- Non Clogging Design
- PTFE Teflon<sup>®</sup> Jacketed Cable or PUR Cable
- Excellent for Foam | Vapor | Condensate
- Heavy Duty Rugged Design
- No Moving Parts
- Automatic Temperature Compensation



### Applications

- Foam | Vapor | Turbulence | Condensate
- Waste Water Treatment
- Leachate Collection
- Waste Sumps or Pits
- Chemical Dosing
- Inventory Management
- Acids + Bases
- Bulk Chemicals
- Chemical Day Tanks
- Plating Tanks
- PH Control Tanks
- Storage Tank Monitoring
- The Solution to Tough Applications where Ultrasonic Sensors Simply DO NOT WORK!
- No Lost Signals

# 1.800.561.8187



# information@itm.com

## 300S SERIES Continuous Submersible Level Transmitter



#### **Input Pressure Range**

Level M/H <sub>2</sub> O		2	5	10	Х	* Consult Factory for Levels > 10M
Overpressure	psi	210	290	210		
Burst Pressure >	psi	290	580	290		

#### **Output Signal**

Unit Dependant	4-20mA 0.5-4.5VDC Ratiometric 0.5-4.5VDC RS 485 HART
Dannan Ormanlar	

#### **Power Supply**

#### Performance

Accuracy <sup>1</sup>	Standard Nominal Pressure > 5.8 psi $\leq \pm 0.5$ % FSO IEC 60770 2:
Permissible load	Current 2-wire I R <sub>max</sub> = [(V <sub>S</sub> - V <sub>S min</sub> ) / 0.02 A] $\Omega$ Voltage 3-wire I R <sub>min</sub> = 10 k $\Omega$
Influence effects	Supply I 0.05 % FSO / 10 V I Load I 0.05 % FSO / kΩ
Long term stability	<± 0.1% FSO / year
Response time	< 10 msec

<sup>1</sup>Test standard: GB/T28474 | IEC60770 | Linear output, Zero(0) based-calibration span | Limit Point Adjustment | Non-Linearity | Hysteresis | Repeatability. The overall performance of the 300S including but not limited to environmental temperature, comprehensive error and reference accuracy

### Thermal Effects | Offset and Span

Thermal Error	<± 0.2% FSO/K	
		in Compensated Range   -13° F - 178° F   -25°C - 85°C

#### **Permissible Temperatures**

Permissible Temperatures Media I -40°F to 178°F   -40 - 85°C II Storage   -40°F to 178°F
--

#### **Electrical Protection**

Short-Circuit Protection	Permanent
Reverse Polarity Protection	No Damage to Sensor } No Function
Electromagnetic Compatibility	Emmison Immunity According to EN 61326
Power Supply	24VDC I 5VDC

### **Electrical Connection**

Jacketed Cable	PTFE Teflon <sup>®</sup>   -40 - 200°F
	cable capacitance: signal line/shield also signal line/signal line: 160 pF/m cable inductance:signal line/shield also signal line/signal line: 1 μH/m

#### 3 or 4 Wire Cable with Integrated Air Tube for Atmospheric Pressure Reference

### **Materials | Wetted**

Housing	316L
Diaphragm Seal	Welded 316L
Diaphragm	316L

# 1.800.561.8187



# information@itm.com

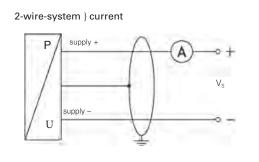
## **300S SERIES Continuous Submersible Level Transmitter**



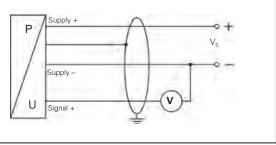
## **Miscellaneous**

Current Consumption	Max.25mA
Weight	Approx. 280g   Cable Not Included
Ingress Protection	IP68
CE-Conformity	EMC Directivel 2004I30EU   Pressure Equipment Directive   2014I68   EU
ATEX Directive**	* Option - PTB97 ATEX 1068 U
Operational Life	> 100 million load cycles @ 77°F I 25°C
Current Consumption	Signal Output Current I max 25mA II Signal Output Voltage I max 7mA
Wiring Diagram	Per IEC 61298-3 GB T1827.3   20g   Maximum Vibration Value < 3mm   5-2000HZ

### Wiring Diagram







## **Ordering Code 300S Series**

Pressure					
M/H20	300S				
Level M/H20					
2.0	1 0 0	2			
5.0	1 0 0	5			
10.0	1 0 1	0			
х	1 X X	x			
Output Signal					
4-20mA 0.5-4.5VDC 0.5-4.5VDC RS485 HAR		A R	V RS		
Cable Length*					
3 6.0 11.0 X					
DC Power Only				• • •	<b>S</b>

# 1.800.561.8187



# information@itm.com